

Available Online at http://www.journalajst.com

ASIAN JOURNAL OF SCIENCE AND TECHNOLOGY

Asian Journal of Science and Technology Vol. 11, Issue, 10, pp.11291-11294, October, 2020

# **RESEARCH ARTICLE**

## STUDY OF PM<sub>10</sub> BOUND HEAVY METALS IN AMBIENT AIR OF DEWAS INDUSTRIAL AREA, MADHYA PRADESH, INDIA

## Reeta Kori, Alok Saxena, Harish Wankhade, Asad Baig, Ankita Kulshreshtha<sup>\*</sup>, Saket Mishra and Smriti Sen

Central Laboratory, Madhya Pradesh Pollution Control Board, Paryavaran Parisar, E-5, Arera Colony, Bhopal, India

ARTICLE INFO	ABSTRACT					
Article History: Received 27 <sup>th</sup> July, 2020 Received in revised form 19 <sup>th</sup> August, 2020 Accepted 28 <sup>th</sup> September, 2020 Published online 30 <sup>th</sup> October, 2020	Heavy metals in ambient air mostly bound with the particulate matter can cause harm to health if its concentration increases. The study of $PM_{10}$ bound heavy metals i.e. Chromium (Cr), Manganese (Mn), Copper (Cu), Zinc (Zn), Cobalt (Co), Cadmium (Cd), Iron (Fe), Lead (Pb), Nickel (Ni) and Arsenic (As) in ambient air atmosphere of Dewas industrial area, Madhya Pradesh, India has been done. Among of all heavy metals mainly three metals i.e. Pb, Ni and As were reported as pollutants in National Ambient Air Quality Standards 2009. Lead (Pb) was found within standard limit (0.5 $\mu g/m^3$ ) at all					
<i>Key words:</i> Ambient Air, PM <sub>10</sub> Bound Heavy Metals, Lead (Pb), Nickel (Ni), Arsenic (As).	monitoring locations except A1 (1.054 $\mu$ g/m <sup>3</sup> ) and A2 (1.64 $\mu$ g/m <sup>3</sup> ) locations, Nickel (Ni) was found exceeded standard limit (20 $\mu$ g/m <sup>3</sup> ) at all monitoring locations except A9 (11.48 ng/m <sup>3</sup> ) and Arsenic (As) was found within standard limit (6 $\mu$ g/m <sup>3</sup> ) as per National Ambient Air Quality Standards of India (2009) at all monitoring locations around Dewas industrial area. Based on the study, Dewas Industrial area found polluted w.r.t. heavy metals viz., Ni and Pb in ambient air.					

Citation: Reeta Kori, Alok Saxena, Harish Wankhade, Asad Baig, Ankita Kulshreshtha, Saket Mishra and Smriti Sen. 2020. "Study of PM10 Bound Heavy Metals in Ambient Air of Dewas Industrial Area, Madhya Pradesh, India", Asian Journal of Science and Technology, 11, (10), 11291-11294.

*Copyright* © 2020, *Reeta Kori et al.* This is an open access article distributed under the Creative Commons Attribution License, which permits unrestricted use, distribution, and reproduction in any medium, provided the original work is properly cited.

## **INTRODUCTION**

Particulate matter pollution is a serious environmental issue mainly due to the presence of toxic substances and trace metals in the atmosphere (Shah, 2006). Heavy metals associated with respirable particles have also been shown to increase lung or cardiopulmonary injuries caused by particulate air pollutant exposure (Espinosa, 2001; Cancio, 2008: Leili, 2008). Natural emissions (crustal minerals, forest fires and oceans), traffic and industrial emissions (combustion of fossil fuel and industrial metallurgical processes) are the principal sources of heavy metals in the ambient air (Park, 2008; Stone, 2011; Xue et al., 2011). Due to the increase in various developmental activities in different sectors like industrial, transportation and other related fields, the rising problem of air pollution is increasing day by day (Cheung et al., 2011). Naturally derived trace metals are usually found in coarse particles (Fang et al., 2000). Heavy metals enter into the environment mainly via three routes: deposition of atmospheric particulates; disposal of metal enriched sewage sludge and sewage effluents; and by-products from metal mining processes (Shrivastav, 2001).

Central Laboratory, Madhya Pradesh Pollution Control Board, Paryavaran Parisar, E-5, Arera Colony, Bhopal, India

Metals in air are most often bound to dust particles that have a different aerodynamic diameter. In suspended particles, the ability to bind heavy metals increases with their decreasing size (Wichmann, 2000). Heavy metals bound on dust particles in the air are affected by the processes occurring in the atmosphere only to a very low extent (Sýkorová, 2017). The impact of heavy metals on environment and human health is dependent on mobility of each metal and its occurrence in various components of the environment (Nouri, 2009). Atmospheric deposition of heavy metals in the vicinity of metallurgical plants can influence the vegetation growing and can be responsible for damage of physiological functions of living organisms through food chains (Mohanraj, 2004). Potentially toxic metals, e.g. nickel, lead and cadmium are accumulated in the urban environment mainly in the particles of aerodynamic diameter < 1 µm (Cabada, 2004). Approximately 70-90% of heavy metals are distributed in the particles of size smaller than PM<sub>10</sub>. Several metals, such as Pb, Cd, Cr and Co are considered hazardous contaminants that can accumulate in the human body, with a relatively long half-life (Onder, 2006). Main anthropogenic sources of heavy metals are various industrial sources such as present and former mining activities, foundries and smelters, and diffuse sources such as combustion, traffic, piping etc. major activities emitting heavy metals in the air are organic and inorganic petro-chemical processing, steel and metal foundries, motor

<sup>\*</sup>Corresponding author: Ankita Kulshreshtha

vehicles, fertilizers, other industrial activities such as glass, cement, asbestos manufacture, textile mills and steam generation power plants. Other sources include wind transport from road dust, incineration of municipal refuse and sewage sludge. The burning of wood in fireplaces, campfires, leaf burning, and rubbish incineration also may contribute heavy metals to the air (Kori, 2019). Air emissions from industrial activities may even affect residential areas at remote distances from industrial sectors. The objective of this study was to analyse  $PM_{10}$  bound heavy metals in ambient air of Dewas industrial area.

### METHODOLOGY

**Study Area:** Dewas District in Ujjain Revenue Division, is situated on the Malwa plateau in the West-central part of Madhya Pradesh, India and lies between 20°17′ and 23°20′ North latitude and 75°54′ and 77°08′ East longitude. The district is bounded by Ujjain district in the north, Indore district in the west, West-Nimar district in the south-west, East Nimar district in the south, Hoshangabad district in the South East, Sehore district in the east and Shajapur district in the North-East.

**Monitoring Locations:** Dewas industrial area is consist of four industrial area i.e. Industrial Area 1, Industrial Area 2 & 3, Sia Industrial Area, Ujjain Road Industrial Area. Total nine locations in different industrial area in Dewas were selected for ambient air monitoring is depicted in table no 1 and figure no 1.

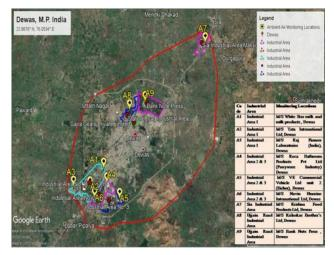


Figure 1. Monitoring Locations in Dewas industrial area

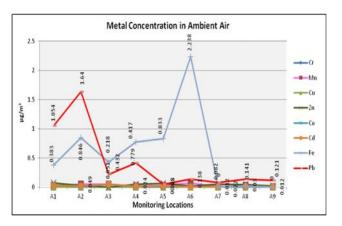


Figure 2. Metal concentrations in Ambient Air

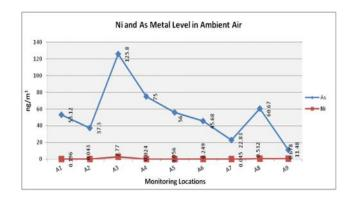


Figure 3. Ni and As Metal Concentration in Ambient Air

**Monitoring:** Ambient air was drawn through a size-selective inlet of the dust sampler Envirotech APM-460 and according to guideline followed by Central Pollution Control Board (20).

Analysis: For analysis, the collected sample on glass fibre filters extracted by hot plate procedure extraction. Cut a 1" x 8" strip or half the filter from the 8" x 10" exposed filter using a stainless steel pizza cutter. Place the filter in a beaker using vinyl gloves or plastic forceps. Cover the filter with the extraction solution (3% HNO<sub>3</sub> & 8% HCl). Place beaker on the hotplate, contained in a fume hood, and reflux gently while covered with a watch glass for 30 min. Do not allow sample to dry. Remove the beakers from the hot-plate and allow to cool. Rinse the beaker walls and wash with distilled water. Add approximately 10 ml reagent water to the remaining filter material in the beaker and allow to stand for at least 30 min. Transfer the extraction fluid in the beaker to a 100 ml volumetric flask or other graduated vessel. Rinse the beaker and any remaining solid material with distilled water and add the rinses to the flask. Dilute to the mark with distilled water (Type I) water and shake. The final extraction solution concentration is 3 % HNO<sub>3</sub>/8% HCl. The filtered sample is now ready for analysis (32).

Analysis of digested samples by AAS: Analysis of acid digested samples was carried out with the help of AAS. Digested samples were aspirated into the flame, using nebulizer and concentration of element ( $\mu$ g/ml) in the sample was obtained. Concentration of heavy metals in the atmosphere of selected sites were determined using the following relation

 $C = (Ms - Mb) \times Vs \times Fa/(V \times Ft)$ Where,

C = Concentration of metal in  $\mu g / m^3$ , Ms = Metal concentration in  $\mu g/ml$ , Mb = Blank concentration in  $\mu g/ml$ , Vs = Total volume of extraction in ml, Fa = Total area of exposed filter in cm<sup>2</sup>, V = Volume of air sampled in m<sup>3</sup>, Ft = Area of filter taken for digestion in cm<sup>2</sup>.

### **RESULT AND DISCUSSION**

The observed concentration of annual average of  $PM_{10}$  bound heavy metals  $\mu g/m^3$  and  $ng/m^3$  in ambient air is depicted in table 2 and table 3 respectively. In figure 2, observed concentration of  $PM_{10}$  bound heavy metals i.e. Cr, Mn, Cu, Zn, Co, Cd, Fe, Pb in  $\mu g/m^3$  is showing that all heavy metal found in micro level.

#### **Table 1. Monitoring Locations**

S.N	Code	Industrial Area	Monitoring Locations	Latitude & Longitude
1.	A1	Industrial Area 1	M/S White Star milk and milk products, Dewas	22.5754 & 76.2453
2.	A2	Industrial Area 1	M/S Tata International Ltd, Dewas	23.1064 & 77.52432
3.	A3	Industrial Area 1	M/S Raj Pioneer Laboratories (India), Dewas	23.07689 & 77.55652
4.	A4	Industrial Area 2 & 3	M/S Roca Bathroom Products Pvt Ltd (Parryware Industry) Dewas	23.11448 & 77.51583
5.	A5	Industrial Area 2 & 3	M/S VE Commercial Vehicle Ltd unit 2 (Eicher), Dewas	23.10886 & 77.51757
6.	A6	Industrial Area 2 & 3	M/S Navin Fluorine International Ltd, Dewas	23.09844 & 77.52922
7.	A7	Sia Industrial Area	M/S Krishna Food Products Ltd, Dewas	23.08073 & 77.53493
8.	A8	Ujjain Road Industrial Area	M/S Kriloskar Brother's Ltd, Dewas	23.07719 & 77.54176
9.	A9	Ujjain Road Industrial Area	M/S Bank Note Press, Dewas	23.07449 & 77.53204

Table 2 Metal concentration level in ambient air

S.N	Analytes	NAAQS	Unit	A1	A2	A3	A4	A5	A6	A7	A8	A9
1	Cr	-	µg/m³	ND	ND	0.007	0.005	ND	ND	ND	ND	ND
2	Mn	-	$\mu g/m^3$	0.033	0.049	0.051	0.024	0.028	0.071	0.012	0.03	0.012
3	Cu	-	$\mu g/m^3$	ND								
4	Zn	-	$\mu g/m^3$	0.076	0.03	ND	0.053	0.067	0.026	0.05	0.047	0.024
5	Co	-	$\mu g/m^3$	0.035	0.006	0.051	0.006	0.009	0.018	0.01	0.002	0.01
6	Cd	-	$\mu g/m^3$	0.027	0.021	0.049	0.016	0.02	0.011	0.01	0.015	0.009
7	Fe	-	$\mu g/m^3$	0.383	0.846	0.432	0.779	0.833	2.238	ND	0.022	ND
8	Pb	0.5	μg/m <sup>3</sup>	1.054	1.64	0.218	0.417	0.05	0.138	0.082	0.141	0.121

Table 3. Ni and As metal level in ambient air	Table	3.	Ni	and	As	metal	level	in	ambient air
---	-------	----	----	-----	----	-------	-------	----	-------------

S.N	Analytes	NAAQS	Unit	A1	A2	A3	A4	A5	A6	A7	A8	A9
1	Ni	20	ng/m <sup>3</sup>	53.12	37.3	125.8	75	56	45.68	22.83	60.67	11.48
2	As	6.0	ng/m <sup>3</sup>	0.196	0.043	2.77	0.024	0.056	0.249	0.045	0.532	0.678

Pb was found within standard limit  $(0.5 \ \mu g/m^3)$  as per National Ambient Air Quality Standards 2009 at all monitoring locations except A1 (1.054  $\mu g/m^3$ ) and A2 (1.64  $\mu g/m^3$ ) locations of Dewas industrial area. In figure 3, observed concentration of PM<sub>10</sub> bound heavy Ni was found, exceeded at all monitoring location except A9 (11.48  $\mu g/m^3$ ) as comparison of standard limit (20  $\mu g/m^3$ ) as per National Ambient Air Quality Standards 2009. As was found within standard limit (6  $\mu g/m^3$ ) as per National Ambient Air Quality Standards 2009 at all monitoring locations of Dewas industrial Area.

### Conclusion

The observed concentration of  $PM_{10}$  bound heavy metals i.e. Cr, Mn, Cu, Zn, Co, Cd, Fe, Pb, Ni and As in ambient air has been done. Among of all heavy metals mainly three metals i.e. Pb, Ni and As were reported as pollutants in National Ambient Air Quality Standards of India (2009). Pb was found within standard limit (0.5 µg/m<sup>3</sup>) at all monitoring locations except A1 (1.054 µg/m<sup>3</sup>) and A2 (1.64 µg/m<sup>3</sup>) locations, Ni was found exceeded standard limit (20 µg/m<sup>3</sup>) at all monitoring locations except A9 (11.48 µg/m<sup>3</sup>) and As was found within standard limit (6 µg/m<sup>3</sup>) as per National Ambient Air Quality Standards of India (2009) at all monitoring locations around Dewas industrial area.

### Acknowledgement

The authors acknowledge the help received from authorities of monitoring locations. Authors are also thankful to the Chairman and Member Secretary, Madhya Pradesh Pollution Control Board, Bhopal, Madhya Pradesh, India for their guidance & encouragement during study work.

### REFERENCES

- Cabada J C, Rees S, Takahama S, Khlystov A, Pandis S N, Cliff I, Davidson C I and Robinson A L. Mass Size Distributions and Size Resolved Chemical Composition of Fine Particulate Matter at the Pittsburgh Supersite, Atmospheric Environment.2004; 38 (20): 3127-3141.
- Cancio J L, Castellano AV, Hernández M C, Bethencourt RG and Ortega E M. (2008). Metallic Species in Atmospheric Particulate Matter in Las Palmas de Gran Canaria. J. Hazard. Mater. 160: 521–528.
- Cheung K, Daher N, Kam W, Shafer M M, Ning Z, Schauer J J and Sioutas C. Spatial and Temporal Variation of Chemical Composition and Mass Closure of Ambient Coarse Particulate Matter (PM<sub>10<sup>-2.5</sup></sub>) in the Los Angeles Area. Atmos Environ. 2011; 45: 2651–2662.
- Espinosa A J F, Rodríguez M T, Barragán de la Rosa FJ and Jiménez Sánchez J C. Size Distribution of Metals in Urban Aerosols in Seville (Spain). Atmos Environ. 2001; 35: 2595–2601.
- Fang G C, Chang C N, Wu Y S, Wang V, Fu P P C, Yang D G, Chen S C and Chu C C. The Study of Fine and Coarse Particles, and Metallic Elements for the Daytime and Night-time in a Suburban Area of Central Taiwan, Taichung. Chemosphere. 2000; 41: 639–644.
- Guidelines for the Measurement of Ambient Air Pollutants Volume-I, Central Pollution Control Board.
- Harris FS. Atmospheric aerosols: a literature survey of their physical characteristics and chemical composition. Report NASA CR-2626, National Aeronautics and Space Administration, Washington
- Kori R, Saxena A, Wankhade H, Baig A, Kulshreshtha A, Mishra S and Sen S.  $PM_{10}$  Bound Heavy Metals in Ambient Air Atmosphere around Mandideep Industrial Area, Madhya Pradesh, India. Int J Curr Res. Vol. 2019; 11 (09): 6998-7002.

- Leili M, Naddafi K, Nabizadeh R and Yunesian M. (2008). The Study of TSP and  $PM_{10}$  Concentration and Their Heavy Metal Content in Central Area of Tehran, Iran. Air Qual. Atmos. Health 1: 159–166.
- Mohanraj R, Azeez P A and Priscilla T. Heavy Metals in Airborne Particulate Matter of Urban Coimbatore, Environmental Contamination and Toxicology. 2004; 47 (2) 162-167.
- Nouri J, Khorasani N, Lorestani B, Karami M, Hassani A H and Yousefi N, Accumulation of Heavy Metals in Soil and Uptake by Plant Species with Phytoremediation Potential, Environmental Earth Science.2009; 59 (2): 315-323.
- Onder S and S Dursun. Air borne heavy metal pollution of Cedrus libani (A. Rich.) in the city centre of Konya (Turkey). Atmosp Environ. 2006; 40: 1122–1133.
- Pacyna JM. Emission factors of atmospheric elements. In: Nriagu JO, Davidson CI (eds) Toxic metals in the atmosphere. Wiley, New York.1986; 1–32.
- Park K, Heo Y and Putra H E. Ultrafine Metal Concentration in Atmospheric Aerosols in Urban Gwangju, Korea. Aerosol Air Qual. Res. 2008; 8: 411–422.
- Shah M H, Shaheen N, Jaffar M, Khalique A, Tariq S R and Manzoor S. Spatial Variations in Selected Metal Contents and Particle Size Distribution in an Urban and Rural Atmosphere of Islamabad, Pakistan. J. Environ. Manage. 2006; 78: 128–137.

- Shrivastav R. Atmospheric heavy metal pollution: development of chronological records and geochemical monitoring. Resonance. 2001; 2:62–68.
- Stone E A, Yoon S C and Schauer J J. Chemical Characterization of Fine and Coarse Particles in Gosan, Korea during Springtime Dust Events. Aerosol Air Qual Res. 2011; 11: 31–43.
- Sýkorová B, Kucbel M, Raclavská H, Raclavský K, Matýsek D. Heavy Metals in Air Nanoparticles in Affected Industry Area. Journal of Sustainable Development of Energy, Water and Environment Systems. 2017; 5 (1): 58-68.
- Wichmann H, Sprenger R, Wobst M and Bahadir M, Combustion Induced Transport of Heavy Metals in the Gas Phase A Review, Fresenius Environmental Bulletin. 2000; 9: 72-125.
- Xue Y H, Wu J H, Feng Y C, Dai L, Bi XH, Li X, Zhu T, Tang SB and Chen M F. Source Characterization and Apportionment of PM<sub>10</sub> in Panzhihua, China. Aerosol Air Qual. Res. 2010; 10: 367–377.

\*\*\*\*\*\*