

Available Online at http://www.journalajst.com

ASIAN JOURNAL OF SCIENCE AND TECHNOLOGY

Asian Journal of Science and Technology Vol. 09, Issue, 05, pp.8079-8084, May, 2018

# **RESEARCH ARTICLE**

## MAXIMIZING WATER PRODUCTIVITY FOR IRRADIATED COWPEA

<sup>1</sup>Mohammed, A.S.H., <sup>2</sup>Ibrahim, A.A., and <sup>3,\*</sup>El- Bialee, N.M.

<sup>1</sup>Field Irrigation and Drainage Eng. Res. Dept. Agric. Engineering Res., Institute (AEnRI), Agric. Res. Center (ARC), Giza. Egypt <sup>2, 3</sup>Agric. Bio. Eng. Sys. Res. Department Agric. Engineering Res., Institute (AEnRI),

<sup>2, S</sup>Agric. Bio. Eng. Sys. Res. Department Agric. Engineering Res., Institute (AERRI)

Agric. Res. Center (ARC)., Giza. Egypt

ARTICLE INFO	ABSTRACT		
Article History: Received 22 <sup>nd</sup> February, 2018 Received in revised form 19 <sup>th</sup> March, 2018 Accepted 06 <sup>th</sup> April, 2018 Published online 30 <sup>th</sup> May, 2018	Using water regime and biophysical applications on expansion agricultural area are very obligatory to achieve self sufficiency of crops. Pretreated cowpea seeds by four $\gamma$ - doses (G) 0, 15, 25 and 35 Krad., were grown till maturity to determined their response under three water deficit percentage (W) 100, 85, 70%. (G) in conjunction with (W) results, were evaluated in terms of seed and yield indexes "SI", "YI", biological and economical yields "BY" and "EY", harvest index "HI", water use efficiency "WUE", irrigation water productivity "IWP" and seed crude protein "CP", using split plot design. Results		
<i>Key words:</i> Cowpea seeds, Water deficit, Gamma irradiation, Growth criteria, Water use efficiency.	− affirmed that all parameters had direct relations with studied treatments. Whereas, (W) has constrictive and significantly effects on all parameters except, EY and CP. So, irrigation regimes might not be increased more than 15%. In contrast, γ- irradiation – till 15 krad- has stimulatory and significantly (P ≤ 0.05) effects on SI, YI, EY, HI, WUE, and IWP. On the other hand, exposed seeds by γ- ray with more than 15 krad., had a grave effect on shoots on this cultivar. Moreover, interaction between W×G had insignificant effect on parameters except YI. Eventually, W has been a positive exponential correlation with all parameters at all treatments except SI.		

*Copyright* © 2018, Xiao-Fei Gao et al. This is an open access article distributed under the Creative Commons Attribution License, which permits unrestricted use, distribution, and reproduction in any medium, provided the original work is properly cited.

## INTRODUCTION

Egypt looks for to increase cultivated area, in order to achieve self sufficiency of crops, through ambitious projects after revolution e.g., reclamation project 630,000ha. However, the limited water resources, and expose Egypt's historical rights in Nile river to risks, as a result of infringement in international agreements by Nile basin countries (construction Nahda dam in Ethiopia), or climatic conditions, (Egypt's occurrence in dray or semi arid region - move the rain belt to the south as a result of climate change, which reduce the amount of rain falling on Nile river source), represents real obstacles to achieving these goals. Meanwhile, horizontal expansion on sandy soil, bide several problems like, scarce and costly water supplies, poor ability for water conservation and reduction of fertility [1]. To overcome these problems, it must be recall new ideas, methods, and techniques. Water deficit (or regulated deficit) is technique in a package of applications aimed to reducing water consumption, maximizing water use efficiency and water productivity [2]. Although, there is a direct relation between reducing applied water and yield parameters, i.g., growth criteria, indexes of seed and harvest, biological and seed vield, and water use efficiency "WUE" on wheat and okra plants. Where, max. seed yield and greater

\*Corresponding author: El- Bialee, N.M.,

Agric. Bio. Eng. Sys. Res. Department Agric. Engineering Res., Institute (AEnRI), Agric. Res. Center (ARC), Giza. Egypt.

"WUE" were achieved when irrigating to 100%., of field capacity [3, 4 and 5]. Meanwhile, there were insignificant differences for applied water between 100 to 80 or 75%, of field capacity on wheat and faba bean parameters [6 and 7]. Gamma radiation is ionizing radiation, had more ability of penetration, with low linear energy transfer, causing changes in physiological and structural on plants [8]. Gamma radiation increased growth and yield of plants [9]. Noteworthy, the morphological and functional changes depended on power and duration of  $\gamma$ .dose of exposure. Where, a very low frequency of  $\gamma$ -rays could be detrimental to reducing germination, growth rate, and vigor [10]. Over and above, high doses disturb the protein synthesis, and enzyme activity [11]. In addition,  $\gamma$ dose enhanced differ among plant species. For example, with 600 Gy  $\approx$  60 krad ., of  $\gamma$ -rays tend to stimulatory effects on plant height, branches no., root length, fresh and dry weight of leaves, stems and roots for okra and roselle [12]. Meanwhile, wheat and soybeans had the stimulatory effects with much lower doses [13 and 14]. Cowpea (Vigna unguiculata L. Walp.), is withstand salinity, and drought resistant crops, and considered as one of the most important warm season legume in newly cultivated land. It improves and restores soil fertility by crop rotation with fixing atmospheric nitrogen through root nodulation by the bacterium Rhizobium leguminosarum [15, 16, 17, and 18]. Where, it is an essential crop in developing countries, dray and semi-arid region. Also, it is a sustainable source of protein (23-25%) as food and fodder, good source of carbohydrate, vitamins, minerals and carotene.

Table 1. Physical and chemical analysis of experimental soil.

Property	Sand	(%)	Silt (%)	Clay (%)	Texture	FC (%)	PWP (%)	OM (%)	ρ
Physical	Coarse	Fine							(g cm <sup>-3</sup> )
	11.5	29.5	40.6	18.4	Silt	17	8	0.3	1.21
Chemical	pН	ECe				Meq l <sup>-1</sup>			
		dS m <sup>-1</sup>	Cations				Anions		
			Ca++	Mg++	Na+	K+	Cl-	HCO <sup>-3</sup>	$SO^{-4}$
	7.75	0.6	2.2	1.71	1.83	0.27	1.35	2.09	2.57

Furthermore, a source of cash income So, it is consumed as dry seeds - boiled alone or in combination with other foodsfresh green pods or leaves [19, 20, 21, and 22]. The experiment seeks to investigate the efficacy of water deficit and different doses of gamma ray on some metric traits, i.e., seed index, yield index, biological and economical yield, harvest index, water use efficiency, irrigation water productivity and seed crude protein for cowpea plants.

#### MATERIALS AND METHODS

Cowpea dry seeds [Vigna unguiculata (L.)], cultivar Kafr El-Shiekh supplied by private company (Mecca Trade), were allowed to grow till maturity, at Agricultural Engineering Research Institute (AEnRI), Giza governorate. Experiment carried out during Nile season (18/6 to 18/9/2017), in polyethylene pots (30 and 35 cm for diameter and long), which filled about 21.38 kg., of the soil for 25 cm., height. Pots placed in plastic dish to collect the flash water. Seeds irradiated with different doses of gamma ray (0. 15, 25, and 35 krad), using a gamma source  $^{60}$ Co., through Egypt's Mega Gamma-1, of the type J-6500 supplied by the Atomic Energy of Canada limited. Where, irradiation process performed at the National Center for Radiation Research and Technology (NCRRT), Cairo, Egypt. Before sowing, experimental soil, physical analyses, chemical properties, permanent wilting point (PWP) and field capacity (FC) were carried out according to [23, 24 and 25] table (1). At the same day, after irradiation process, seeds inoculated by Bradyrhizobium sp. Vignae, with rate of 5g/kg., seed, prior to planting using arabic gum solution (16%) as an adhesive agent. Then, left to dry in the shade for minutes before planting. Six seeds were sown in each pot. Later than, germination by 15 days, the plants were thinned to 3 plants/Pot.

Water deficit (WD) was applied after thinning. The three water deficit "W" (as a percent of soil moisture content at field capacity) were 5962.16 cm<sup>3</sup>., for control treatment " $W_1$ " (100%), 5067.83 cm<sup>3</sup>., for "W<sub>2</sub>"(85%) and 4173.5 cm<sup>3</sup>., for "W<sub>3</sub>" (70%)., every 21 days. Water with "EC"., of 0.5 dS  $m^{-1}$ ., was applied at 18:00 Greenwich Mean Time "GMT"., by graduated beaker with 1000 ml., capacity. Weeds controlled by handing remove, while plants were sprayed three times with Malthion life 57%., Ec., (chemical name= O,O-dimethyl phosphorodithoate of diethyl mercaptosuccinate) at 1cm / 1 of water, to control insect's pests. Calcium super phosphate  $(15.5\% P_2O_5)$ , added, and mixed with the soil at the rate of 50 kg fed<sup>-1</sup>., "Before planting" for hollow amount of experimental soil. After 21 days from planting Ammonia sulphate (20% N) as N., fertilizer, potassium sulphate (48% K<sub>2</sub>O), and calcium super phosphate (15.5%  $P_2O_5$ ), were applied at rate of 50 kg fed<sup>-1</sup>. Plants harvested after 90 days, as 95% from matured pods on the vine were dry. They were uprooted carefully from pots, and sun dried for one week, as well as, dried in hot air oven at 70°C  $\pm$ 10., until a constant weight.

Metric traits, i.e., seed index "SI" (g), yield index "YI", biological yield "BY" (kg fed<sup>-1</sup>), economical yield (seed grain yield) "EY" (kg fed<sup>-1</sup>), and harvest index "HI", were estimated as dry matter. As well as, crude protein "CP" in seeds (g/100g) was determined according [26]. While, water use efficiency "WUE" (Kg m<sup>-3</sup>) and irrigation water productivity "IWP" (Kg m<sup>-3</sup>) were calculated according to the following eqs.

"WUE" 
$$(kg \ m^{-3}) = \frac{\text{Biological yield "BY"}(Kg \ fed^{-1})}{Total \ applied \ water \ "TAW" (m^3 \ fed^{-1})}$$
 (1)

$$IWP''(Kg m^{-3}) = \frac{\text{Economical yield "EY" (kg fed^{-1})}}{\text{Total applied water "TAW" (m^3 fed^{-1})}}$$
(2)

Pots experimental included 12 treatments, the combination of three applied water quantities (W)  $\times$  four levels of gamma ray dose (G), with eight replications. Experimental design was split plot design. The main plots assigned to apply water quantities (W), while subplots were different levels of gamma ray dose (G). All data obtained were subjected to statistical analysis of variance (ANOVA), according to the procedures outlined by [27], followed by the least significant difference test (LSD-test), with significance level 95%.

### RESULTS

Noteworthy, there were not exist for any shoots derived from seeds exposed to doses more than 15 krad ≈150Gy. Results presented in (Fig.1), show clearly that water deficit "W" from W<sub>3</sub> to W<sub>1</sub> or W<sub>2</sub>, significantly increased cowpea seed index "SI" (g), by 294.69 and 280.1% at control seeds (C)., and about 255.26 and 182.33 at  $G_1$  (15 krad). Where, the plants grown under the condition of W<sub>1</sub> was significant higher "SI" (12.2 and 18.2g) compared with plants at W<sub>3</sub> which produce lightest "SI" (4.14 and 7.13g) for C and  $G_1$  (15krad). Meanwhile, the difference between W<sub>1</sub> and W<sub>2</sub> did not reach to a significant level. For  $\gamma$  dose "G" data showed that a significant difference between C and G<sub>1</sub> treatments. Where, expose seeds by 15 krad., lead to increase "SI" about 149.18, 112.07, and 172.23%, at W1, W2, and W3, respectively. By contrast, the interaction between W and G, had insignificant effect on this character. That may due to the independent and inconsistent effect of them. Yield index "YI" is product indicator, include; pods no/plant, pod length (cm), seeds no/pod, and "SI" (g). With regard to obtained results demonstrated at (Fig.1) reveled that "YI" was significantly decreasing with the W. The reduction of "YI" reached to 31.34 and 25.35% from  $W_1$  or  $W_2$  to  $W_3$ . As "SI" results, WD did not affect on "YI" significantly from W<sub>1</sub> to W<sub>2</sub>. Where, reduction applied water more than 85%.,(W<sub>2</sub>) leads to deterioration "YI". With references to  $\gamma$ -dose results showed that "YI" was significantly affected by  $\gamma$ -dose. It obvious from irradiation that, exposing seeds by 15 krad., had a constructive impact on "YI" about 11.03, 9.5, and 6.7% at  $W_1$ ,  $W_2$ , and  $W_3$  respectively.

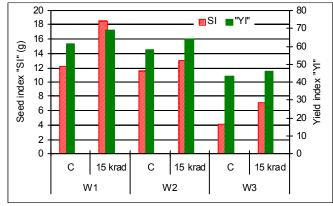


Fig. 1. Histograms illustrating effects of water deficit "W" and γdose "G" on seed index "SI" (g) and yield index "YI"

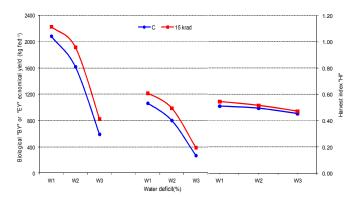


Fig. 2. Biological "BY", economical "EY" yield (kg fed-1) and harvest index "HI" Vs. applied water quantities "W" at different γ-dose irradiation "G"

The interaction between "W" and "G" was significant. However, W<sub>1</sub>× G<sub>1</sub> treatment had the highest value of "YI", while,  $W_3 \times C$  resulted the lowest value of "YI". Biological "BY" or economical "EY" yield (kg fed<sup>-1</sup>) Vs. W at different G, are presented in Fig.2. The highest biological (biomass) or economical (grain seed) yield were observed with fully irrigation  $(W_1)$  while, the lowest were with  $W_3$  treatment. Where, water stress has reduced both of them. "BY" and "EY" directly decreased with decrease "W", in all treatments. Where, BY= -746.97 W + 2926.9, with R ≈0.97., at "C" treatment, as well,= -702.16 W + 3062.8, with R  $\approx 0.95$ ., at G<sub>1</sub>, treatment. Meanwhile, EY = -398.52 W +1508.8 = - 413.87 W + 1693.3., at C and G<sub>1</sub> treatments with  $R^2 \approx 0.96$ , and 0.94. Eventually, harvest index "HI" values ranged from 0.45 to 055. Max. values of "HI" (0.55 and 0.51), were obtained with  $W_1$  at C and  $G_1$  treatments, meanwhile, min. values (0.45, and 0.47) were scored with  $W_3$  at C and  $G_1$  treatments. Exposing seeds by 15 krad., lead to increase "HI" about 106.25%. Meanwhile, enhanced W from  $W_3$  to  $W_1$  lead to increase "HI" about 113.04%. (Fig.2). Increasing WD percentage resulted in progressively lower WUE. Where, at W<sub>1</sub> treatment, WUE was 1.48 and 1.58 kg m<sup>-3</sup>., while it reduced to 0.54 and 0.76 kg m<sup>-3</sup>  $^{3}$ ., as WD percent increased from W<sub>1</sub> to W<sub>3</sub> for C and 15 krad., Conversely, decreasing WD percentage, treatments. consequence gradually higher IWP. Where, IWP increased about 118.75 and 108.86%, by decrease deficit percentage from 15 to 0% at C and 15 krad., treatments. Concerning, WUE and IWP data presented in (Table. 2) revealed that, there

had negative direct proportions with "W" at all treatments. As well as, "W" significantly affected on WUE and IWP from W<sub>1</sub> or W<sub>2</sub> to W<sub>3</sub>, but the difference did not approach to significant level from W<sub>1</sub> to W<sub>2</sub>. Where, WUE decreased about 57.51 and 54.23 %., as well, IWP decreased about 61.73 and 56.95%. Contrary to the former relations, there were a positive proportional between them and  $\gamma$ -dose. Therefore, irradiated seeds by 15 krad., both WUE and IWP were enhanced at all W treatments. WUE and IWP as affected by  $\gamma$ -dose, results show that irradiated seed by 15 krad., was significantly higher than control by 16.21 and 21.82%. The interaction between "W" and "G" was insignificant on those indicators. It could be due to independent and inconsistent effect of  $\gamma$  dose and applied water on data of "WUE" and "IWP".

Table 2. Effect of W, G and their interaction on WUE and IWP

		"WUE"		"IWP"			
G	С	15 krad	Mean	С	15 krad	Mean	
W							
$W_1$	1.48	1.58	1.53	0.76	0.86	0.81	
$W_2$	1.30	1.53	1.42	0.64	0.79	0.72	
W <sub>3</sub>	0.54	0.76	0.65	0.25	0.36	0.31	
Mean	1.11	1.29	1.2	0.55	0.67	0.61	
LSD Da	te 0.05						
W	*			*			
G		*			*		
$W \times G$		NS			NS		

Water deficit "W" insignificantly ( $P \le 0.05$ ) affected the total crude protein "CP" (g/ 100g of dry weight) on grain seed. CP decreased with decreasing W. Max. CP value on grain seed (38.12g /100g) was scored under W<sub>1</sub>C treatment. Meanwhile, the min. CP value (34.62 g/100g) was scored under W<sub>3</sub>G<sub>1</sub> treatment.  $\gamma$ - dose as well, had insignificant effect on CP. Exposing seeds by 15 krad., (G<sub>1</sub>) tended to decrease CP about 5.2% (Fig.3).

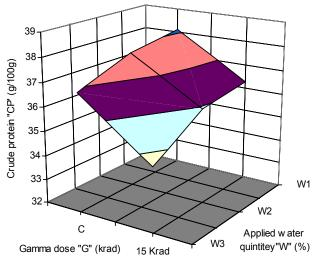


Fig. 3. Effects of studied parameters on crude protein "CP" (g/100g)

Of these results, W has been a positive exponential correlation with metric traits at C treatment. Where,  $W=0.5981e^{0.04(SI)}=0.326$   $e^{0.02(YI)}=0.6045$   $e^{0.0002(BY)}=0.617e^{0.0004(EY)}=0.0513e^{5.79(HI)}=0.5755e^{0.34(WUE)}=0.5884e^{0.65(IWP)}=5 \times 10^{-4}$   $e^{0.27(CP)}$ . At the same manner, with G<sub>1</sub> treatment W also has been a positive exponential correlation with all parameter studied except SI. Whereas, it has been a positive linear

correlation with SI. Where, W = 0.0262 (SI) + 0.5127 = 0.3569e<sup>0.01</sup> (YI) = 0.5705e<sup>0.0002</sup> (BY) = 0.5904e<sup>0.0004(EY)</sup> = 0.0879e<sup>4.4(HI)</sup> = 0.543e<sup>0.34(WUE)</sup> = 0.5547e<sup>0.62</sup> (IWP) = 0.0002e<sup>0.23(CP)</sup> (Data not shown).

## DISCUSSION

The foregoing results showed that all cowpea parameters under current studied, were affected negatively following 100, 85 and 70%., (W1, W2 and W3). Where WD presumably, modifies inner structure of chloroplasts and reduced their size, causes internal chloroplast membranes degradation [28]. Therefore, reduce total chlorophy ll, about 12%., inhibiting photosynthesis activity about 42%., by harms the photosynthetic apparatus [29]. In addition, it reduce plant leaves relative water content [30], and modifies some enzymes activity and sugars and proteins accumulation in the plant [31]. In contrast of WD, studied parameter had affected positively by gamma irradiation. Where, exposing cowpea seeds by 15 krad., caused affirmative effect on criteria of vegetative growth, plant biomass, and YI index. A stimulatory, effect of low dose of gamma irradiation - till 15 krad - is associated with increase mitotic activity in the roots, promote cell respiration, enzyme activation, and accelerated development the metric traits of plants. These results advocated by [32 and 33]. On the other hand, inconsistent effect of W and G varies in chloroplasts originated from water deficit, plants pretreated with  $\gamma$ - ray were not as drastic as those behold for plants under water deficit only [34]. Where, low dose irradiation and water deficit will encourage the vegetative growth stimulation by changing the hormonal signaling network in plant cells [35]. Of late results, no plants outgrowth from exposed seeds to  $\geq$ 15 krad ≈150 Gy. Similar results were demonstrated by [36 and 37]. Where, a high dose of gamma rays disturbs the hormone balance, protein synthesis, and enzyme activity [38]. These results were also supported previously on wheat and maize grain yield by [36, 39, 40, and 41]. In addition, [42], observed that with increasing dosage, frequency of chromosomal damage may be accountable for reduction in plant survival. On the other hand, this remark was conflict with [9 and 43].

The most probable explanation of "SI" results, is that WD during pod filling stage reduce assimilate for grain filling and retains location of stored assimilates to the grain which in turn led to reduction in grain size [44]. Reduction on cowpea YI from 100 or 85 to 70%., is associated with water deficit action [45]. While, increasing pods no./plant<sup>-1</sup> and seeds no./pod, were more pronounced and significant effect at 15 krad. Those results advocated by [46]. Water deficit during plants flowering and pod filling exhibit fewer elongated vines resulted in lower plant growth, and reduction on BY, EY, and HI [4, 47 and 48]. In addition, [49, 50, 51, 52 and 53], explicated the lowest values of biological yield, components under the condition of less moisture on wheat, furthermore, reduction in yield components. Over and above, pretreated seeds with gamma dose before planting tended to increase in criteria of vegetative growth (shoot length and dray weight, leaf length and area, terminal leaflet length and width), therefore, increasing plants biomass. These results advocated by [43 and 54]. Most reduction in WUE and IWP due to decrease total water applied according to the deficit percent and therefore due to the decreasing in seed yields [45].

Apparently, crude protein decreased by exposing seeds to gamma irradiation [55 and 56]. Of these results have been dissimilar than which reported by [46, 57, 58 and 59], they declared that the seeds irradiated with gamma rays increase and promote crude protein content. Similar observation had been marked by [42], they reported that low dose of gamma irradiation enhanced protein synthesis in *Citrus sinensis*. Whereas, [60], clarified that content of crude protein "CP" not significantly affected by  $\gamma$ - irradiation at both 5 and 10 kGy., other than, these results were differed considerably with [61].

#### Conclusion

In general, all parameters under current studied had a direct proportion with "W" & "G". Where, response of studied parameters were obviously decreased by withholding water, and enhanced by increasing  $\gamma$ - dose till 15 krad. Where, there were positive exponential correlations between parameters and studied treatments, except "SI" have an linear correlation with "W", at 15krad. Further, yield and yield components, "WUE", "IWP" and "CP", could be predicted from "W" value using the following equation;  $W = 0.5981e^{0.04}$  (SI)  $= 0.326 e^{0.02(YI)} =$  $0.6045 e^{0.0002(BY)} = 0.617e^{0.0004(EY)} = 0.0513e^{5.79(HI)} = 0.5755e^{0.34}$  $^{(WUE)} = 0.5884e^{0.65 (IWP)} = 5 \times 10^{-4} e^{0.2736(CP)}$ , at control seeds. As well as, W = 0.0262 (SI) +  $0.5127 = 0.3569e^{0.01(YI)} = 0.5705e^{0.0002}$  (BY) = 0.5904  $e^{0.0004(EY)} = 0.0879$  $e^{4.4(HI)} = 0.543 e^{0.34(WUE)} = 0.5547 e^{0.62(IWP)} = 0.0002 e^{0.23(CP)}$ , with seeds exposed to 15 krad., of gamma ray. The results concluded that, the deficit percent and  $\gamma$ - dose might not be increased more than 15%, and 15 krad., on this cowpea cultivar in order to achieve higher water use efficiencies.

#### Acknowledgment

The authors thank Prof. Dr. Abd El-Rahman Abd El-Raouf Abd El-Rahman, Prof. in Agricultural Engineering, Agricultural Research Institute (AEnRI), Agricultural Research Center (ARC) for harnessing all infrastructure facilities to carry out research activities.

### REFERENCES

- O.K.O. Khalil, "Effect of some important factors on the tolerance of some durum wheat varieties for drought". M.Sc. Thesis, Fac. Agric., Cairo. Al-Azhar Univ., Egypt. 2013.
- 2. M. English, and S.N. Raja, "Perspectives on deficit irrigation". Agric. Water Mgt., 1996, 32:1-14.
- G. Abd El -Rahman, "Water use efficiency of wheat under drip irrigation systems at Al – Maghara area. North Sinai, Egypt". J. Agric. & Environ. Sci., 2009, 5 (5): 664-670.
- A.A. Abd El- kader, S.M. Shaaban, and M.S. Abd el-Fattah, "Effect of irrigation levels and organic compost on okra plants (*Abekmoschus esculentus* I.) grown in sandy calcareous soil". Agric. Biol. J. N. AM., 2010, 1 (3): 225-231.
- H.M. Akram, M. Shahid, and A. Satter, "Impect of growth substances applications on yield parameters of wheat under water stress". Iranian J.of Plant Physiology, 2011, 1(3):141-156.
- 6. A.R. Ramadan, and S.S. Awaad, "Response of yield and yield attributes of some bread wheat varieties to irrigation

levels and seeding rate under old land conditions". J. Agric. Sci. Mansoura Univ., 2008, 33 (7): 4717-4737.

- S.I. El Khatib, N.M. El Bialee, I. Ilham, El khatib, and A.M. El – Bialee, "Effect of laser leveling, water quantities, and rhizobium inoculation on fixing N<sub>2</sub> efficiency with Faba Bean". Agric. Biol. J.N.Am., 2014, 5 (2): 87-96.
- N.F. Sianipar, A.Wantho, Rustikawati, and W. Maarisit, "The effects of gamma irradiation on growth response of rodent tuber (*Typhonium flagelliforme* Lodd) Mutant in *Vitro Culture*". HAYATI J. of Biosci., 2013, 20(2):51-56
- A. Badr, H. Hanna, El- Shazly., and H. Mohamed, "Cytological effects of gamma radiation and its impact on growth and yield of M1 and M2 plants of cowpea cultivars". The Japan Mendel Society. Cytologia, 2014, 79 (2): 195–206.
- B. D. Singh, "Mutations in crop improvement". In: Singh,
  B. D. (ed). Plant Breeding, Principles and Methods. Kalyani Publishers, Ludhiana. 2005, pp. 698–731.
- M. Al-Salhi, M.M.Ghannam, M.S. Al-Ayed, S.U. El-Kameesy, and S. Roshdy, "Effect of gamma irradiation on the biophysical and morphological properties of corn". Nahrung, 2004, 48: 95–98.
- 12. F. El- Sherif, S. Khattab, E. Ghoname, N. Salem, and K. Radwan, "Effect of gamma irradiation on enhancement of some economic traits and molecular changes in *Hibiscus sabdariffa* L". Life Sci. J., 2011, 8: 220–229.
- 13. M. A. Sakin, "The use of induced micro-mutation for quantitative characters after EMS and gamma ray treatments in durum wheat breeding". Pak. J. Appl. Sci., 2002, 2:1102–1107.
- 14. A. Borzouei, M. Kafi, H. Khazaei, B. Naseriyan, and A. Majdabdi, "Effects of gamma radiation on germination and physiological aspects of wheat (*Triticum aestivum* L.) seedlings". Pak. J. Bot., 2010, 42: 2281–2290.
- 15. J. I. Sprent, "Nodulation in legumes". Royal Botanic Gardens, Kew.2001.
- 16. M. P. Timko, and B. B. Singh, "Cowpea, a multi-functional legume". In: Moore, P. H. and Ming, R. (eds.). Genomics of Tropical Crop Plants. Springer, New York. 2008, pp. 227–256.
- 17. J.P. Verma, J. Yadav, K.N. Tiwari, and V. Singh, "Impact of plant growth promoting rhizobacteria on crop production". Int. J. Agric. Res., 2010, 5: 954-983.
- 18. M. K. Trivedi, A. Branton, D. Trivedi, G. Nayak, M. Gangwar, and S. Jana. "Agronomic characteristics, growth analysis, and yield response of biofield treated mustard, cowpea, horse gram, and groundnuts". International Journal of Genetics and Genomics., 2015. 3(6):74-80.
- P.C. Ojimelukwe, "Changes induced by infestation on some chemical properties of cowpea seed plant". Food for Human Nutrition, 2002, 57:129-140.
- I. Amjad, A.K. Iqtidar, S.K. Muhammad, and A.Nadia, "Nutritional Quality of Important Food Legumes". Food Chemistry, 2006, 97: 331-335.
- 21. IITA., "Maize overview". <u>http://www.iita.org/cms/details/</u>cereals\_
  - legumes\_details.aspx ., 2009 (accessed December 2, 2017).
- 22. K.O. Falade, and T.A. Kolawole, "Effect of irradiation dose on physical, functional and pasting properties of cowpea (*Vigna Unguiculata* [1.] walp) cultivars", Journal of Food Process Engineering, 2013, 36: 147–159.
- 23. C.A. Black, D. D. Evans, L.E. Ensminger, J. L. White, F. E. Clark and R.C. Dinauer, "Methods of soil analysis". II

Chemical and Microbiological Properties Amer. Soc. Agron. Inc. Bull., Madison, Wisconsin, USA. 1973.

- 24. H.D. Chapman, and P.E. Pratt, "Methods of Analysis for soil, plant and water". Calfornia Univ. Divise, of Agric. Sci. II Chemical and Microbiological Properties Amer. Soc. Agron. Inc. Bull., Madison, Wisconsin, USA. 1961.
- 25. O.W. Israelsen, and V.E. Hansen, "Irrigation Principles and Practices", 3<sup>Ed</sup>, John Wiley and Sons, Inc New York, London. 1962.
- AOAC., "Officials methods of analysis. Association of official Analytical Chemist", Inc. 18<sup>th</sup>-ed., Virginia. USA., 2005.
- 27. G.W. Sendecor, and W.G. Cochran, "Statistic methods", 7<sup>th</sup> Edi., Iowa State Univ., press, Iowa, USA. 1982.
- S. Dimitrina, T. Elena and Y. Ivan, "Influence of different soil moisture on anatomy of maize leaves and ultrastructure of chloroplasts". Bulg. J. Plant Physiol., 2002, 28:11–20.
- H. R. Moussa, "Low dose of gamma irradiation enhanced drought tolerance in soybean". Bulgarian Journal of Agricultural Science, 2011, 17 (1): 63-72.
- 30. M. J. Sanchez-Blanco, P. Rodriguez, M. A. Morales, M. F. Ortuno, and A. Torrecillas, "Comparative growth and water relations of Cistus albidus and Cistus monspeliensis plants during water deficit conditions and recovery". Plant Sci., 2002, 162:107–113.
- 31. H. Gong, X. Zhu, K. Chen, S. Wang, and C. Zhang, "Silicon alleviates oxidative damage of wheat plants in pots under drought". Plant Sci., 2005, 169: 313–321.
- 32. Mensah, J.K. and P.G. Eruotor, "Genetic variation in agronomic characters of lima beans induced by seed irradiation". Tropical Agriculture (Trinidad), 1993, 70 (4):342-344.
- 33. J. Mudibu, K. K. Nkongolo, M. Mehes Smith, and A. Kalonji-Mbuyi, "Genetic analysis of a soybean genetic pool using ISSR marker: Effect of gamma radiation on genetic variability". Int. J. Plant Breed. Genet. 2011, 5: 235–245.
- 34. S. G. Wi, B. Y. Chung, J. S. Kim, J. H. Kim, M. H. Baek, J. W. Lee and Y. S. Kim, "Effects of gamma irradiation on morphological changes and biological responses in plants". Micron, 2006, 38 (1): 553-564.
- 35. J. S. Kim, "Alterations in the photosynthetic pigments and antioxidant machineries of red pepper (*Capsicum annuum* L.) seedlings from gamma- irradiated seeds". J. Plant Biol., 2004, 47: 314–321.
- 36. G. Damian, Marcu Delia, C. Cosma, and V. Cristea, "Gamma radiation effects on seed germination, growth and pigment content, and ESR study of induce free radicals in maize (*Zea maize*)". J. Biol. Phys., 2013, 39: 625-634.
- 37. A.L. Asare, F.Mensah, S.Acheampong, E. Asare-Bediako, and J.Armah, "Effects of gamma irradiation on agromorphological characteristics of Okra (*Abelmoschus esculentus* L. *Moench.*)". Advances in Agriculture. 2017.
- 38. A. Hameed, T.S. Mahmud, B.M. Atta, M.A. Haq, H. Sayed, "Gamma irradiation effects on seed germination and growth, protein content, peroxidase and protease activity, lipid peroxidation in desi and kabuli chickpea". Pak. J. Bot., 2008, 40: 1033–1041.
- 39. N. Mashev, G. Vassilev, and K. Ivanov, "A study of Nallyl N-2 pyridyl thiourea and gamma radiation treatment on growth and quality of peas and wheat". Bulg. J. Plant. Physiol., 1995, 21, 56–63.
- 40. S.K. Chaudhuri, "A simple and reliable method to detect gamma-irradiated lentil (*Lens culinaris* Medik.) seeds by

germination efficiency and seedling growth test". Radiat. Phys. Chem., 2002, 64: 131–136.

- S.P. Preuss, and A.B. Britt, "A DNA- damage induced cell cycle checkpoint in *Arabidopsis* Genetics", 2003. 164: 323-334.
- 42. A. P. K. Ling, A.L.P., J.Y. Chia, S. Hussein, and A.R. Harun, "Physiological Responses of Citrus sinensis to Gamma Irradiation". World Applied Sciences Journal, 2008, 5 (1): 12-19.
- 43. E.G.O. Ogidi, G. Omosun., A.A. Markson, and M. Kalu, "Effects of gamma ray irradiation on the metric traits of vegetable cowpea (*Vigna unguiculata* (L.) WALP) in Umudike southern Nigeria". Asian Journal of Science and Technology, 2010, 5: 086-090.
- 44. M.M.E. Porras, M.A. Mahmoud, and Y.O. Namait Allah, "Effect of irrigation scheduling and different nitrogen levels on water relation, yield and yield components for wheat crop grown in middle Egypt (Giza region)". J. Soil Sci., and Agric. Eng., 2010, 1 (1): 49-64.
- 45. M.A. Aboamera, "Response of cowpea to water deficit under semi-portable sprinkler irrigation system". Misr J. Ag. Eng., 2010, 27 (1): 170-190.
- 46. H. R. Moussa, "Role of Gamma Irradiation in Regulation of NO3 Level in Rocket (*Eruca vesicariasubsp.sativa*) Plants. Russ. J. Plant Physiol., 2006, 53: 193–197.
- 47. L.H. Ziska, and A.E. Hall. Seed tields and water use of cowpeas (*Vigna unguiculata* [L] Walp.) subjected to planned – water – deficit irrigation. Irrig Sci.,1983. 3: 237-245.
- 48. D. Le Thiec, and S. Manninen, "Ozone and water deficit reduced growth of Aleppo pine seedlings". Plant Physiol. and Biochemist., 2003, 41: 55–63.
- 49. M. J. Khan, T. Sarwa., A. Shahzadi, and A. Malik, "Effects of different irrigation schedules on water use and yield of wheat". Sarhad J. Agric., 2007, 4 (23): 236-245.
- 50. A. Saidi, T.Ookawa, T. Motobayashi, and T. Hirasawa, "Effects of soil moisture conditions before heading on growth of wheat plants under drought conditions in the ripening stage: Insufficient soil moisture more resistance to drought to ripening". Plant Prod. Aci., 2008, 11: 403-411. Crop Res. Ins., Giza. Egypt.
- 51. E.M. Zeidan, I.M. Abd El-Hameed, A.H. Bassiouny, and A.A. Waly, "Effects of irrigation intervals, nitrogen and organic fertilization on yield, yield attributes and crude protein content of some wheat cultivars under newly reclaimed saline soil conditions".4<sup>th</sup> conference on Recent Technologies in Agriculture, Sept., 2009. 460-473.

- 52. H. M. Akbari Moghaddam, H.R. Fanaei, S.H.A. Koohkan, and O. Poodineh, "Effects of deficit irrigation on grain yield, and some morphological traits wheat cultivars in drought - prone conditions". International J. Agric. Sci., . 2011, 1 (4): 249-257.
- 53. A.M. Alqudah, N.H.Samarah, and R.E.Mullen, "Drought stress effect on crop pollination, seed set, yield and quality". In: Lichtfouse E (ed). Alternative Farming Systems Biotechnology, drought stress an ecological fertilization. Springer Science Business Media B.V., Sustain. Agric. Rev., 2011, 6: 193-213.
- 54. M. Melki, and D. Salami, "Studies on the effects of low dose of gamma rays on the behavior of Chickpea under various conditions". Pak. J. Biol. Sci., 2008, 11: 2326– 2330.
- 55. J.P. Maity, S. Chakraborty, S. Kar, S. Panga, J. Jean, A.C. Samal, A. Chakraborty, and S.C. Santr, "Effects of gamma irradiation on edible seed protein amino acids and genomic DNA during sterilization". Food Chem., 2009, 114: 1237-1244.
- 56. P.K. Singh, and D. Singh, "Effect of γ radiation on seed storage proteins of Chickpea using SDS-PAGE". Sch. Acad. J. Biosci., 2015, 3 (1B): 104-107.
- 57. V. Arinathan, V.R. Mohan, A. Maruthupandian, and T. Athiperumalsami, "Chemical evaluation of raw seeds of certain tribal pulses in Tamil Nadu, India". Tropical and Subtropical Agroecosystems, 2009, 10: 287-294.
- 58. B. Singh, and P.S.Datta, "Gamma irradiation to improve plant vigour, grain development, and yield attributes of wheat". Radiation physics and chemistry, 2010, 79(2):139-143.
- 59. P.S., Tresina, and V.R. Mohan, "Physico-chemical antinutritional attributes of gamma irradiated *Vigna unguiculata* (L.) Walp. Subsp. unguiculata seeds". International Food Research Journal, 2012, 19 (2): 639-646.
- 60. R.G. Hamza, S. Afifi, A.R.B. Abdel-Ghaffer, and I.H. Borai, "Effect of gamma irradiation or/and extrusion on the nutritional value of Soy flour". Biochem. Anal Biochem., 2012, 1 (6):1-6.
- 61. E. A. Waraich, R. Ahmad, Saifullah, S. Ahmad, and A. Ahmad, "Impact of water and nutrient management on the nutritional quality of wheat". Journal of Plant Nutrition, 2010, 33 (5): 640-653.

\*\*\*\*\*\*