

Available Online at http://www.journalajst.com

ASIAN JOURNAL OF SCIENCE AND TECHNOLOGY

Asian Journal of Science and Technology Vol. 09, Issue, 01, pp.7286-7290, January, 2018

RESEARCH ARTICLE

A SIMPLE AND EXPEDITIOUS NICKEL (II) FERRITE CATALYZED GREEN SYNTHESIS OF ALKYL AND ARYL BIS (INDOLYL) METHANE UNDER SOLVENT FREE MICROWAVE CONDITION

Parveen Pippal and *Prabal Pratap Singh

Department of Chemistry, GLA University, NH-2 Delhi Mathura highway, Chaumuhan, Mathura 281406 India

ARTICLE INFO

ABSTRACT

Article History: Received 14th October, 2017 Received in revised form 11th November, 2017 Accepted 21st December, 2017 Published online 31st January, 2018

Key words:

Heterogeneous catalyst, NiFe₂O₄, alkyl/aryl bis (indolyl) methane, Microwave irradiations, Solvent free, Indole, aldehyde. $NiFe_2O_4$ as an efficient, recyclable and eco-benign heterogeneous catalyst has been investigated for green and expeditious synthesis of alkyl and aryl bis(indolyl)methane under solvent free microwave condition in good to excellent yields. Magnetic NiFe2O4 nano particles can be recovered by external magnet and reused for five times without appreciable change in catalytic activity. Advantages of present protocol includes shorter reaction time, no use of hazardous solvent, cleaner work up, high yields and reusability of catalyst thus making this approach environmentally more acceptable and applicable in the field of green synthesis.

Copyright©2018, Parveen Pippal and Pratap Singh. This is an open access article distributed under the Creative Commons Attribution License, which permits unrestricted use, distribution, and reproduction in any medium, provided the original work is properly cited.

INTRODUCTION

Synthesis of bis (indolyl) alkane has attracted a large number of researches because of their wide occurrence in various nature products (Poter et al. 1977, Osawa et al. 1998, Fahy et al. 1991, Bell et al. 1994, Garbe et al. 2000, Morris et al., Bifuico et al. 1995) possessing biological and pharmaceutical activity (Zeligs et al. 1998, Michnovics et al. 1993, Bell et al. 2000). Bis (indole) methanes (BIM) are the highly active cruciferous substances for promoting beneficial estrogen metabolism and inducing apoptosis in cancer cells of men and women (Yanni et al. 1996, Bandgar et al. 2004). Moreover BIM may show decreased abnormal cell growth associated with cervical dysplasia (Michnovics et al. 1993, Bell et al. 2000). Thus the development of high thought full methods for synthesis of BIM have received increasing attention in view of thier versatile biological pharmacological activities (Abdelbaqi et al. 2011, Andey et al. 2014, Li et al. 2012, Rogan 2006, Kobayashi et al. 1994, Sivaprasad et al. 2006, Sujata et al. 2009). Consequently a large number of methods have been developed for the synthesis of bis(indolyl)methanes, among them acid catalyzed electrophilic substituted reaction of indoles with aldehydes is one of the most straight forward approaches. Recently various reagents and catalyst have been employed to achieve the desired transformations include.

Department of Chemistry, GLA University, NH-2 Delhi Mathura highway, Chaumuhan, Mathura 281406 India

CuBr₂ (Mo et al. 2005), CAN (Zeng et al. 2005), NBS (Koshima et al. 2002), BF₃.Et₂O(Chatterjee et al. 1980), ZrCl₃ (Nagrajan et al. 2002), Dy(OTf)₃ (Mi et al. 2004), surfactant (Zolfigol et al. 2007, Deb et al. 2006), HY-Zeolite(Reddy et al. 2003), silica sulphuric acid (Pore, et al. 2006), Zeokarb 225 (Magesh et al. 2004), P₂O₅/SiO₂ (Hasaninejad et al. 2007), LiClO₄ (Yadav et al. 2001). However few reports are available under green methodologies involving the use of ion-exchange resin (Feng et al. 2004), ionic liquids (Ji et al. 2003; Ji S., and Gu et al. 2004) in conjugation with In(OTf)₃ (Nagarajan et al. 2002), Zirconia (Silveira et al. 2009), additional use of microwave (Xia et al. 2004) and ultrasonic irradiation in glycerol (Mendes et al. 2015). Few drawbacks of the reported strategies involve the use volatile toxic organic solvents and reagents, elevated temperature, tedious work up, less yields, prolonged reaction time and moisture sensitive expensive catalysts. Keeping the above facts in mind and our keen interest in the development of green approach towards applications of environment benign catalyst in organic synthesis (Bansal et al. 2017, Pippal et al. 2017, Sharma et al. 2011). We herein report the simple, expeditious, solvent free, atom economic green synthesis of alkyl and aryl BIM by using environment benign magnetically separable reusable catalyst in microwave conditions.

MATERIALS AND METHODS

All the solvents and reagents were used as such as supplied from Merck (Darmstadt, Germany) and S.D. Fine-chem

^{*}Corresponding author: Prabal Pratap Singh,

(Mumbai, India). FTIR spectra were recorded in KBr on a Schimadzu FTIR 8401 spectrometer. ¹H and ¹³C spectra were recorded on a Bruker DRX 300 spectrometer operating at 300MHz for ¹H NMR and 75MHz for ¹³C NMR solutions in CDCl₃ and DMSOd₆. The ESI mass spectra were measured on waters UPLC-TDQ spectrometer. TLC was performed on silica coated glass plates; spots were developed in I₂ Chamber or visualized in UV chamber. The morphology of the catalyst was studied by high resolution electron microscopy HRTEM-300 KV Technai G2 30 S TWIN with gold coating equipped with energy dispersive X-ray spectroscopy. Melting points were recorded on digital Scientech instrument using capillary method and are uncorrected. A CEM Discover microwave was used for irradiation purpose.

Typical procedure for the synthesis of $NiFe_2O_4$ magnetic nanoparticle

Synthesis of NiFe₂O₄ magnetic nanoparticles the mixture of nickel nitrate (1 equiv), sugar (17 equiv), Fe₂(NO₃)₃.9H₂O (equiv), monoethanolamine (25 equiv), HNO₃ (44 equiv), and double distilled water (300mL) in a beaker was heated in a hot plate up to the dryness.




Figure 1. HRTEM image of NiFe₂O₄ MNP's

The black residue obtained was kept in preheated muffle furnace at 800°C for 6-7hrs. The resulting brown colored powder was further characterized by XRD, SEM with EDX Data and FTIR. The high resolution electron microscopy (HRTEM) of NiFe₂O₄ MNP'S is shown in Figure 1. The particle size of the nickle ferrite NP's sample is typically in the range of 100-200nm. The small crystallize are irregular in shape and are attached to each other along the grain boundaries. The material was verified by XRD data which matched very well with standard data. Size of crystallite was found by 100nm from analysis of XRD profile by Debye Sheerer equation surface area was found to be $14\text{m}^2/\text{gm}$ Figure 2.

General procedure for the synthesis of bis(indolyl)methane

A mixture of aldehyde (1.0 equiv.), indole (2.0 equiv.) and NiFe₂O₄ (10 mol%) were mixed thoroughly at room temperature and afterwards the mix was intermittently irradiated in a microwave for the appropriate time period. The reaction was monitor by TLC.

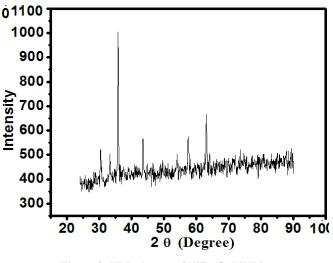


Figure 2. XRD image of NiFe₂O₄ MNP's

On completion of reaction, the mixture was diluted with EtOAc, catalyst was removed by external magnet. The residue left was concentrated over rotatory evaporator and crude product was purified by column chromatography to afford the pure bis (indolyl)methane products. All the synthesized compounds were fully characterized by FTIR, NMR (¹H and ¹³C) and mass spectrometer.

RESULTS AND DISCUSSION

In our initial, efforts, benzaldehyde 1a was taken as a model for reaction with indole (Scheme 1). Benzaldehyde (1.0 equiv.), indole (2.0 equiv.) and NiFe₂O₄ catalyst (10 mol%) was refluxed in CH₃CN for 120 min. On completion of reaction the desired product 3,3'-(phenylmethylene)bis(1Hindole) 2a was isolated in 65% of yields exhibiting the catalytic property of catalyst (scheme 1, Table 1 and entry 1). Encouraged by the above result, we then aimed to reduce the reaction time, eliminate the use of toxic solvent and product with improved yields.



Scheme 1. Synthesis of 2a using NiFe₂O₄ catalyst

In this aspect the model reaction was irradiated under microwave at 600W in solvent free condition. To our delight the reaction was completed in just 90 seconds giving the product 2a with improved yield of 87% (Table 1, entry 3). In order to optimize the finest reaction condition, same model reaction was performed at various wattage of microwave, with different amount of catalyst loading. When the model reaction was performed in absence of catalyst at 600W the product was isolated in very poor yields (Table 1, entry 4). Fixing the wattage at 300W and on subsequent increase in catalyst loading improved the yield to some extent and reaction time also (Table 1, entries 5-8). Further increase of wattage and catalyst loading yielded the products into appreciable good amount (table1, entries 9-11). Reaction at 900W and 20mol% of catalyst loading could not improve the yield further (Table 1, entry 11) substantially. The product obtained at our optimized reaction condition (Table 1, entry 3) gave the best yield.

 Table 1. Optimization of finest reaction condition for the synthesis of BIM

Entry	NiFe ₂ O ₄ (mol%)	Power (W)	Time (Sec)	Yield $(\%)^a$
1	10 ^b	-	2hr	65
2	No Catalyst ^c	-	2hr	10
3	10	600	90	87
4	No catalyst	600	120	27
5	2	300	300	43
6	5	300	300	52
7	10	300	240	65
8	20	300	240	67
9	5	600	300	51
10	20	600	90	86
11	20	900	86	86

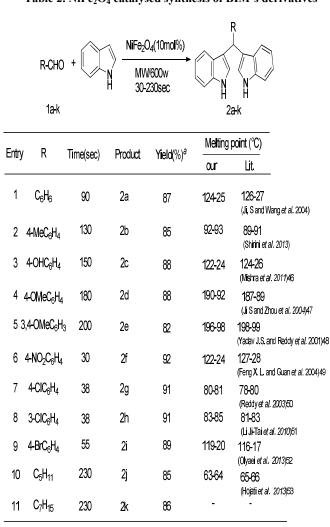
^{*a}isolated yield*</sup>

^bbenzaldéhyde (1.0 mol), indole (2.0 mol) refluxed in MeCN for 2.0 hrs in taking 10 mol% of NiFe₂O₄ catalyst

^cbenzaldehyde (1.0 mol), indole (2.0 mol), refluxed in CH_3CN for 2.0 hrs in absence of catalyst.

To establish the generality and applicability of this method, indole was condensed with structurally diverse aldehydes to furnish substituted BIM in high to excellent yield in short reaction time. The results obtained are summarized in Table 2.

Table 2. NiFe₂O₄ catalysed synthesis of BIM's derivatives



^aisolated yields

Aldehydes bearing electron withdrawing substituent on the aromatic ring took less time for completion of reaction and yielded the bis-indolyl products in very good yields (Table 2, entries 6-9). Whereas aldehydes with electron donating groups took comparatively little more reaction time for the completion without affecting yielding the products in good yields. (Table 2, entries 1-5). However aliphatic aldehydes needed longer reaction time and afforded the products in appreciable yields (Table 2, entries 10-11). This may be attributed to the lower boiling points of aliphatic aldehydes.

Recovery and reusability of catalyst

To augment our investigation, we checked the recyclability of $NiFe_2O_4$ catalyst by reusing the magnetically separated catalyst from the reaction mixture. The catalyst was reused for five times (Fig. 3) and no appreciable change in catalytic activity was noticed.

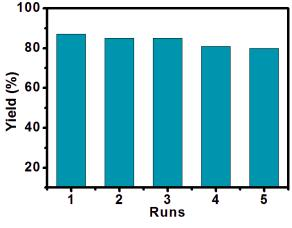


Fig. 3. Reusability of catalyst

Conclusions

Magnetic nano particles of $NiFe_2O_4$ may be used as heterogeneous, cheaper and efficient catalyst for the synthesis of BIM under solvent free microwave condition. The milder reaction condition, shorter reaction time, higher yields, easy work up and reusability of catalyst are the main advantages of the green protocol developed.

2a) 3,3'-(phenylmethylene)bis(1H-indole) pink solid; ¹H NMR (500 MHz, CDCl₃) δ 7.91 (br s, 2H, NH), 7.39 (d, 2H, J = 8.0, Ph-H), 7.36 (d, 2H, J = 8.0, Ph-H), 7.35 (d, 2H, J = 7.0, Ph-H), 7.28 (t, 2H, J = 7.0, Ph-H), 7.22-7.19 (m, 1H, Ph-H), 7.17 (t, 2H, J = 7.0, Ph-H), 7.00 (t, 2H, J = 7.5, Ph-H), 6.66 (d, 2H, J= 1.5, Py-H), 5.89 (s, 1H, CH); ¹³C NMR (125 MHz, CDCl₃) δ 144.2, 136.9, 128.9, 128.4, 127.2, 126.3, 123.8, 122.1, 120.1, 119.9, 119.4, 111.2, 40.4; MS, m/z (%): 322 (5%, M⁺⁺), 320 (90, [M–2H⁺]⁺), 243 (90), 77 (90), 29 (90).

2b) 3,3'-(p-tolylmethylene)bis(1H-indole) red solid; ¹H NMR (500 MHz, CDCl₃) δ 7.70 (br s, 2H, NH); 7.37 (d, 2H, J = 8.0, Ph-H), 7.27 (d, 2H, J 8.5, Ph-H), 7.20 (d, 2H, J = 8.0, Ph-H), 7.14 (t, 2H, J 7.5, Ph-H), 7.06 (d, 2H, J = 8.0, Ph-H), 6.98 (t, 2H, J 7.5, Ph-H), 6.55 (d, 2H, J = 2.0, Ph), 5.82 (s, 1H, CH), 2.30 (s, 3H, CH₃); ¹³C NMR (125 MHz, CDCl₃) δ 141.1, 136.8, 135.7, 129.1, 128.7, 127.2, 123.7, 122.0, 120.1, 120.0, 119.3, 111.2, 39.9, 21.2; MS, m/z (%): 336 (5%, M⁺⁺), 334 (87, [M - 2H⁺]⁺), 243 (83), 143 (76), 29 (77).

2c) 4-(di(1H-indol-3-yl)methyl)phenol. pink solid; ¹H NMR (500 MHz, DMSO-*d*₆) δ 10.76 (d, 2H, *J* 1.5, NH), 9.15 (s, 1H, OH), 7.33 (d, 2H, *J* 8.0, Ph-H), 7.25 (d, 2H, *J* 8.0, Ph-H), 7.13 (d, 2H, *J* 8.5, Ph-H), 7.02 (t, 2H, *J* 7.5, Ph-H), 6.84 (t, 2H, *J*

7.5, Ph-H), 6.77 (d, 2H, J 2.0, Ph-H), 6.65 (d, 2H, J 8.5, Ph-H), 5.70 (s, 1H, CH); 13 C NMR (125 MHz, DMSO- d_6) δ 155.3, 136.6, 135.2, 129.1, 126.7, 123.4, 120.8, 119.2, 118.7, 118.1, 114.8, 111.4; MS, m/z (%): 338 (36%, M+), 336 (99, $[\rm M-2H^{-}]^{+}$), 242 (100), 117 (37), 65 (10).

2*d*) 3,3'-((4-methoxyphenyl)methylene)bis(1H-indole) red solid; IR (KBr) v/cm⁻¹ 3395, 2924, 1509, 1454, 1245, 741; ¹H NMR (300 MHz, CDCl₃) δ 7.86 (br s, 2H, NH), 7.43 (d, 2H, J = 7.8, Ph-H), 7.37 (d, 2H, J = 7.8, Ph-H), 7.27-7.30 (m, 2H, Ph-H), 7.21 (t, 2H, J = 7.2, Ph-H), 7.05 (t, 2H, J = 7.2, Ph-H), 6.86 (d, 2H, J = 8.4, Ph-H), 6.64 (s, 2H, Py-H), 5.88 (s, 1H, CH), 3.82 (s, 3H, CH₃); ¹³C NMR (75 MHz, CDCl₃) δ 157.92, 136.72, 136.26, 129.64, 127.09, 123.56, 121.91, 120.05, 120.01, 119.21, 113.60, 111.006, 55.24, 39.36; MS, *m/z* (%): 352 (11%, M⁺⁺), 350 (98, [M – 2H⁺]⁺), 243 (93), 117 (34), 77 (18), 29 (62).

2f) 3,3'-((4-nitrophenyl)methylene)bis(1H-indole) yellow solid; ¹H NMR (500 MHz, DMSO- d_6) δ 10.95 (br s, 2H, NH), 8.15 (d, 2H, J = 8.0, Ph-H), 7.61 (d, 2H, J = 8.0, Ph-H), 7.37 (d, 2H, J = 7.5, Ph-H), 7.29 (d, 2H, J = 7.5, Ph-H), 7.06 (t, 2H, J = 7.0, Ph-H), 6.90 (s, 2H, Ph-H), 6.89 (t, 2H, J = 7.0, Ph-H), 6.03 (s, 1H, CH); ¹³C NMR (125 MHz, DMSO- d_6) δ 153.1, 145.7, 136.6, 129.4, 126.3, 123.9, 123.4, 121.1, 118.9, 118.4, 116.7, 111.6; MS, m/z (%): 367 (52%, M⁺⁺), 365 (100, [M-2H⁺]⁺), 317 (48), 121 (20), 117 (44).

2g) 3,3'-((4-chlorophenyl)methylene)bis(1H-indole) reddish brown solid; IR (KBr) v/cm⁻¹ 3408, 2922, 1455, 1089, 742; ¹H NMR (500 MHz, CDCl₃) δ 7.79 (br s, 2H, NH), 7.34 (d, 2H, J = 7.5, Ph-H), 7.30 (d, 2H, J = 7.5, Ph-H), 7.24-7.20 (m, 4H, Ph-H), 7.16 (t, 2H, J = 7.5, Ph-H), 7.00 (t, 2H, J = 7.5, Ph-H), 6.55 (d, 2H, J = 2.0, Ph-H), 5.83 (s, 1H, CH); ¹³C NMR (125 MHz, CDCl₃) δ 142.7, 136.8, 131.9, 130.2, 128.5, 127.0, 123.8, 122.2, 120.0, 119.5, 119.3, 111.3, 39.8; MS, *m/z* (%): 357 (50%, M⁺⁺), 355 (76, [M-2H⁺]⁺), 291 (6), 244 (76), 117 (74), 71 (75).

2h) 3,3'-((3-chlorophenyl)methylene)bis(1H-indole) reddish brown solid, IR= (KBr,cm⁻¹): 3412, 3300, 2978, 2673, 2499, 1911, 1618, 1591, 1487, 1375, 1267, 1085,860; ¹H NMR (300 MHz, CDCl₃): 5.85(s, 1H); 6.83-6.89(m, 4H); 7.01-7.07(m, 1H);7.26-7.37(m,4H).;¹³C NMR (75MHz, CDCl₃): 170.51, 144.07, 136.70, 130.39, 130.19, 128.08, 126.57, 123.69, 121.08, 119.10, 118.38, 117.68, 111.60, 59.88, 14.15.; (ES/MS): (M⁺-116) -240(100%).

2i) 3,3'-((4-bromophenyl)methylene)bis(1H-indole) yellow solid; MS, m/z (%): 401 (27%, M⁺⁺), 399 (27, [M – 2H⁺]⁺), 243 (16), 116 (100), 28 (58). Anal. Calc. for C₂₃H₁₇BrN₂: C 68.84, H 4.27, N 6.98. Found: C 68.55, H 4.62, N 6.80%.

2*j*) 3,3'-(hexane-1,1-diyl)bis(1H-indole)colorless solid; MS, m/z (%): 316 (13%, M⁺⁺), 314 (12, [M-2H⁺]⁺), 243 (90), 214 (22), 116 (100), 43 (90), 29 (90).

2k) 3,3'-(octane-1,1-diyl)bis(1H-indole) Thick liquid; MS, *m/z* (%): 344 (3%, M⁺), 342 (70, [M–2H[•]]⁺), 243 (100), 129 (68), 57 (68), 29 (68).

Acknowledgements

PP and PPS sincerely thanks chancellor of GLA University, Mathura for their financial and infra structure support.

REFERENCES

- Abdelbaqi K., Lack N., Guns ET., Kotha L., Safe S., Sanderson J. T. 2011. Antiandrogenic and growth inhibitory effects of ring-substituted analogs of 3,3,'diindolylmethane (ring-DIMs) in hormone-responsive LNCaP human prostate cancer cells. *Prostate*, 15;71(13):1401–12.
- Andey T., Patel A., Jckson T., Safe S., Singh M., 2014. 1,1bis(3-indoly)-1-(p-substituted phenyl)methane compounds inhibit lung cancer cell and tumor growth in a metastasis model. *Eur. J. Pharm. Sci.*, 50(2):1-28
- Bandgar B. P. Shaikh K. A. 2004. Organic reactions in aqeous medium: InF₃ catalysed synthesis of bis(indolyl)methanes in water under mild conditions. *J. Chem. Res. Synop.*, 34 36.
- Bansal S., Kumar Y., Das D. K., Pramanik P., and Singh P. P., 2017. An efficient method for regioselective ring opening of epoxides by amines under microwave irradiation using (Bi(NO3)3.5H2O as a catalysts. *New Journal of Chemistry*, 41, 2668.
- Bell M. C., 2000. Placebo-controlled trial of indole-3carbinolin the treatment of CIN. *Gynecologic Oncology*, 78, 123.
- Bell R., Carmell S., and Sar N. 1994. Vibrindole a metabolite of the marine bacterium, vibrio parahaemolyticeus, isolated from the toxic muces of the boxfish ostracion cuicus., *J. Nat. Prod.*, 57, 1587-1590.
- Bifulco G., Bruno I., Riccio, Lavayre J. and Bourdy G. 1995. Futher brominated bis and tris-indole alkaloide from the deep wather new Caledonian marine aponge orina sp. *J. Nat. Prod.*, 58, 1254-1260.
- Chatterjee A. Manna S. Banerji J. C. Pascard T and Prange J., Shoolery N., Lewis-acid-induced electrophilic substitution in indoles with acetone. Part 2 J. Chem.Soc.Perkin. Trans., 1:553 (1980).
- Deb M. L. Bhuyan P. G.P. 2006. An efficient and clean synthesis of bis(indolyl)methanes in a protic solvent at room temperature *Tetrahedron Lett.*, 47, 1441.
- Fahy E., Pottes B. C. M., Faulkner D. J., and Smith K. J. 1991. 6-Bromotryptamine derivatives from the gulf of califormia tunicate didemnum candidum, *J. Nat Prod.*, 54, 564-569.
- Feng X. L., Guan C. J., Zhao C. X., 2004. Ion exchange resin catalyzed condensation of indole and carbonyl compounds synthesis of bis-indolylmethanes. *Synth. Commun.*, 34, 487–492.
- Garbe T. R., Kobayashi M., Shimizu N., Takesue N., and Ozawa H. J. 2000. Indolyl carboxylic acid by condensation of indole with alpha-keto acids, Yokawa. *Nat. Prod.*, 63, 596-598
- Hasaninejad A., Zare A., Sharghi H., Niknam K., Shekouhy M., 2007. P₂O₅/SiO₂ as an efficient, mild and heterogeneous catalytic system for the condensation of indoles with carbonyl compounds under solvent-free conditions. *Arkivoc*, 14, 39.
- Hojati S. F., Zeinali T., Nematdoust Z. 2013. A Novel Method for Synthesis of Bis(indolyl)methanes Using 1,3-Dibromo-5,5-dimethylhydantoin as a Highly Efficient Catalyst Under Solvent-free Conditions. *Bull. Korean chem. Soc.*,34, 117.
- Ji S. J., Wang S. Y., Zhang Y., Loh T. P. 2004. Facile synthesis of bis(indolyl)- methanes using catalytic amount of iodine at room temperature under solvent-free conditions. *Tetrahedron Lett.*, 60, 2051.

- Ji S. J., Zhou M. F., Gu D. G., Jiang Z. Q. Loh T. P., 2003. Efficient synthesis of bis (indolyl)methanes catalyzed by lewis acid in ionic liquids. *Synlett*, 2077-2079.
- Ji S. J., Zhou M. F., Gu D. G., Jiang Z. Q. Loh T. P., 2004. Efficient Fe^{III}-catalyzed synthesis of bis(indolyl)methanes in ionic liquids. *Eur. J. Org. Chem.*, 1584-1587.
- Kobayashi M., Aoki S., Gato K., Matsunami K., Kurosu M., Kitagawa I. 1994. Marine natural products XXXIV. Trisindoline, a new antibiotic indole trimer, produced by a bacterium of vibro sp. Separated from the marine sponge hyrtiosaltum., *Chem. Pharm. Bull.*, 42: 2449.
- Koshima H., and Matsusaka W. J. 2002, N-bromosuccinimide catalyzed condensations of indoles with carbonyl compounds under solvent-free conditions. *Heterocyclic. Chem.*, 39:1089.
- Li Ji-Tai, Zhang X-H., Song Y-Li. 2010. Efficient synthesis of bis(indol-3-yl)methanes catalyzed by silicotungstic acid under ultrasound irradiation. *International Journal of Chem. Tech. Research*, 2, 341-345.
- Li X, Lee SO. Safe S., 2012. Structure-dependent activation of NR4A2(Nurr1)by 1,1-bis(3-indolyl)-1-(aromatic)methane analoges in pancereatic cancer cells. *Biochem. Pharmacol.*, 83:1445.
- Magesh C. J. Nagarajan R. Karthik M. and Perumal P. T., 2004. Synthesis and characterization of bis(indolyl)methanes, tris(indolyl)methanes and new diindolylcarbazolylmethanes mediated by Zeokarb-225 a novel recyclable eco-benign heterogenous catalyst. J. Applied. Catal. A General, 266 1-10.
- Mendes R. S., Thurow S., Thurow F., Silva Da., Gariani M. S., Perin R. A. G., Lenardao E., 2015. Synthesis of bis(indolyl)methanes using ammonium niobium oxalate (ANO)as an efficient and recyclable catalyst. J. Green. Chem., 17, 4334.
- Mi X. L., Luo S. Z., and Cheng J. Q. J. P., 2004. Dy(OTf)₃ in ionic liquid: an efficient catalytic system for reaction of indole with aldehyde /ketones or imines. *Tetrahedron Lett.*, 45, 4567.
- Michnovics J. J., Bradlow H. L., 1993. Food phytochemical Fruits and vegetables, 282.
- Mishra S. and Ghosh R. 2011. Ecofriendly and sustainable efficient synthesis of bis(indolyl)methanes based on recyclable Brønsted (CSA) or Lewis (ZrOCl₂.8H₂O) acid catalysts *Indian J. Chem.*, Sec. B 50, 1630.
- Mo L. P., Ma Z .C., Zhang Z. H. 2005, CuBr₂-catalyzed synthesis of bis(indolyl)methanes. *Synth Communication.*, 35: 1997.
- Morris S. A., and Anderson R. J. 1990. Brominated bis(indole) alkaloide from the marine sponge hexadella sp. *Tetrahedron*, 46, 715-720.
- Nagarajan R., Perumal P. T., 2002. Electrophilic substitution of indoles catalyzed by triphenyl phosphonium perchlorate: synthesis of 3-acetyl indoles and bis-indolylmethane derivatives. *Synth. Commun.*, 32,105.
- Nagarjan R., Perumel P. T. 2002. InCl₃ and In(OTf)₃ Catalyzed Reaction: Synthesis of 3-Acetyl Indoles, Bis-Indolylmethanes and Indolylquinoline Derivatives. *Tetrahedron*, 58, 1229.
- Olyaei A., Vaziri M., Razeghi R., Shams B., Bagheri H., 2013. A novel approach to bis (indolyl)methanes using nickel nanoparticles as a reusable catalyst under solvent-free condition. *J. Serb. Chem. Soc.* 78, 463.

- Osawa T., and Nmiki M., 1998. Structure elucidation of streptindole, a novel genotoxic metabolite isolated form intestinal bacteria *Tetrahedron Lett.*, 24, 4719-4722.
- Pippal P., and Singh P. P., 2017. Calcium ferrite, an efficient catalyst for knoevenagel condensation (A green approach). *Oriental Journal of Chemistry*, 33, 1736-1743.
- Pore D. M., Desai U. V., Thopate T. S., Wadgaonkar T. P. P., 2006. A mild, expedient, solventless synthesis of bis(indolyl)alkanes using silica sulfuric acid as a reusable catalyst. Arkivoc, 12, 75.
- Porter J. K., Bacob C. W., Robins J. D., Himmelsbach D. S., and Higman H. C., 1977. Indole alkaloide from balansia epichloe (weesw). J. Agric. Food. Chem., 25, 88-93.
- Reddy A. V., Nagarajan R. K., Gound V. L., Ravikanth T. V., Venkateswarlu V. Y., 2003. Zeolite catalyzed synthesis of bis(indolyl)methanes. *Synth. commun.*, 33, 3687.
- Rogan E G., 2006. The natural chemopreventive compound indole-3-carbinol: state of the science. *In vivo.*, 20-221.
- Sharma M. K., Singh P. P., Bharadwaj P. K. 2011. Twodimensional rhombus grid coordination polymer showing heterogeneous catalytic activities. *Journal of Molecular Catalysis A: Chemical*, 342, 6-10.
- Shirini F., Akbari-Dadamahaleh S. A., Mohammad-Khah, 2013. Rice-husk-supported FeCl₃ nano-particles: introduction of a mild, efficient and reusable catalyst for some of the multi-component reactions. C. R. Chim. 16, 945.
- Silveira C. C., Mendes S. R., Libero F., Lenardao E. J., Perin G., 2009. Glycerin and CeCl₃.7H₂O: a new and efficient recyclable medium for the Synthesisof bis(indolyl)methanes. *Tetrahedron. Lett.*, 50, 6060.
- Sivaprasad G., Perumal P. T., Prabavathy V. R. Mathivanan N., 2006. Synthesis and anti-microbioal activity of pyrazolylbis-indolles- promising anti-fungal compounds. *Bioorg. Med. Chem. Lett.*, 16: 6302.
- Sujata K., Perumal P. T., Muralidharam D., Rajendram M., 2009. Synthesis, analgesic and anti-inflammatory activities of bis (indolyl)methanes. *Indian J. Chemistry*, 48B: 267.
- Sundberg R. J. 1996. Reactivity of 3- cynoacetyline derivatives synthesis of 3-hydrazonopyrazolyl and 3thiadiazolyl indole derivatives. The chemistry of indoles Academic New York Press.
- Xia M., Wang S. B., Yuan W. B., 2004. Lewis acid catalyzed electrophilic substitution of indole with aldehydes and Schiff, sbases under microwave solvent-free irradiation. *Synth Commun.*, 34, 3175-3182.
- Yadav J. S., Reddy B. V. S., Murthy V. S. R., Mahesh K. G., Madan C., 2001. Lithium perchlorate catalyzed reactions of indoles: An expeditious synthesis of bis (indolyl)methanes. *Synthesis*,783.
- Yannai X. Ge. Rennert S. Gruener G. Fares N. F. A., 1996. 3,3-diindolylmethane induces apoptosis in human cancer cells. *Biochem. Biophys. Res. Commun.*, 228, 153-158.
- Zeligs M. A. 1998. Diet and estrogen status: the cruciferous connection. *J Med Food* 1:67-81.
- Zeng X. F., Ji S. J., Wang S. Y., 2005. Novel method for synthesis of unsymmetrical bis(indolyl) alkane catalyzed by cerric ammonium nitrate (CAN) under ultrasonic irradiation. *Tetrahedron*, 61, 10235.
- Zolfigol M. A., Salehi P., and Salehi M., Tanbakouchian Z. 2007. A new catalytic method for the preparation of bisindolyl and tris-indolyl methane in aqueous media. *Catal. Commun.*, 173.